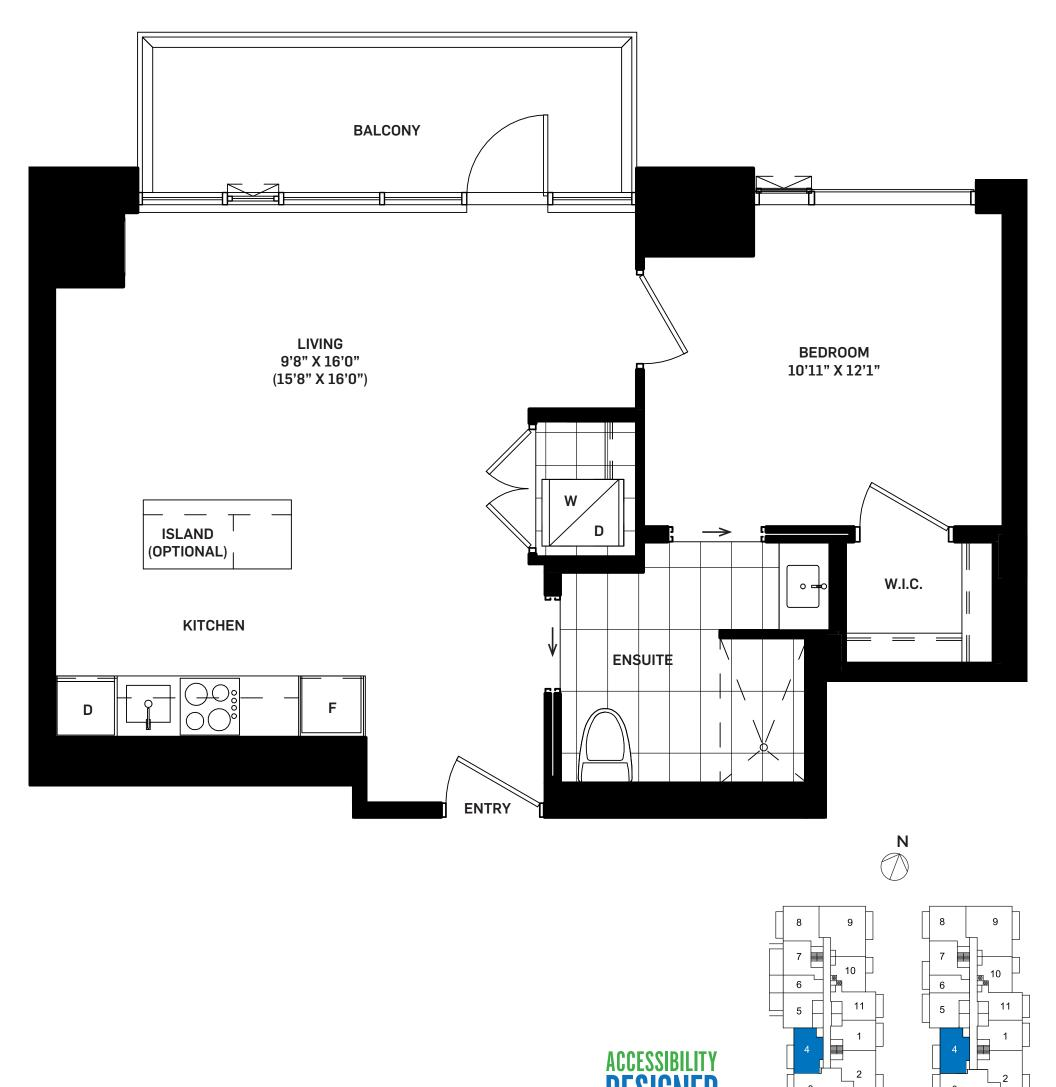




1 BEDROOM

Suite Area629 sq.ft.Outdoor Area93 sq.ft.Total Area722 sq.ft.



All areas and stated room dimensions are approximate. Floor area measured in accordance with Tarion bulletin #22. Actual living areas will vary from stated floor areas. Size and location of windows may vary. The purchaser acknowledges that the actual unit purchased may be a reversed layout to the plan shown. Illustration is artist's concept. E. & O. E.

Daniels love where you live™

LEVEL 6-8

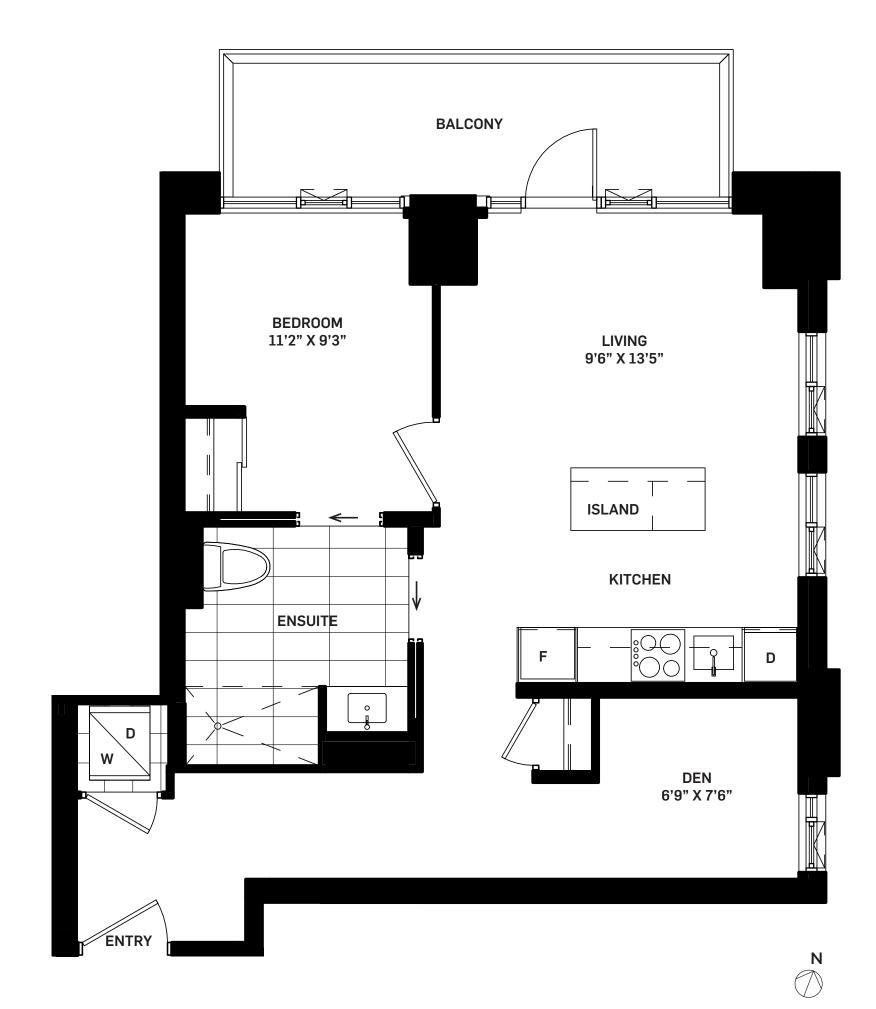
LEVEL 5



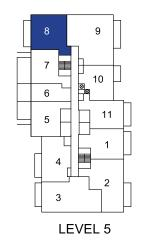


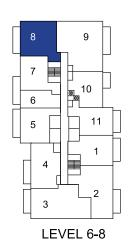
1 BEDROOM + DEN

Suite Area684 sq.ft.Outdoor Area103 sq.ft.Total Area787 sq.ft.

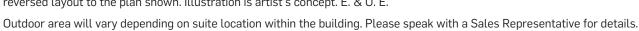








All areas and stated room dimensions are approximate. Floor area measured in accordance with Tarion bulletin #22. Actual living areas will vary from stated floor areas. Size and location of windows may vary. The purchaser acknowledges that the actual unit purchased may be a reversed layout to the plan shown. Illustration is artist's concept. E. & O. E.







2 BEDROOM

Suite Area Outdoor Area Total Area

849 sq.ft.77 sq.ft.926 sq.ft.



All areas and stated room dimensions are approximate. Floor area measured in accordance with Tarion bulletin #22. Actual living areas will vary from stated floor areas. Size and location of windows may vary. The purchaser acknowledges that the actual unit purchased may be a reversed layout to the plan shown. Illustration is artist's concept. E. & O. E.

Daniels love where you live

LEVEL 6-8

LEVEL 5

Symphony **3B (ADP)**



3 BEDROOM

Suite Area Outdoor Area Total Area 1082 sq.ft.98 sq.ft.1180 sq.ft.

BALCONY D LIVING **BEDROOM** 11'5" X 13'4" 11'3" X 10'3" **KITCHEN** F **BEDROOM** 8'1" X 9'4" **BATH** D **ENTRY ENSUITE MAIN BEDROOM** 9'6" X 14'1" Ν

LEVEL 6-8

LEVEL 5



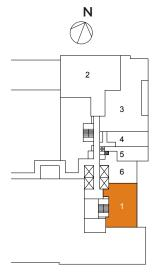
3 BEDROOM

Suite Area

998 sq.ft.

3A

JULIET BALCONY **BEDROOM LIVING BEDROOM** MAIN BEDROOM 10'6" X 8'6" 14'4" X 11'6" 10'1" X 7'9" 12'6" X 8'0" **ISLAND** W.I.C. **KITCHEN** BATH ENSUITE



LEVEL 3

All areas and stated room dimensions are approximate. Floor area measured in accordance with Tarion bulletin #22. Actual living areas will vary from stated floor areas. Size and location of windows may vary. The purchaser acknowledges that the actual unit purchased may be a reversed layout to the plan shown. Illustration is artist's concept. E. & O. E.

ENTRY

Outdoor area will vary depending on suite location within the building. Please speak with a Sales Representative for details.

Daniels **love** where you **live**™



Renaissance

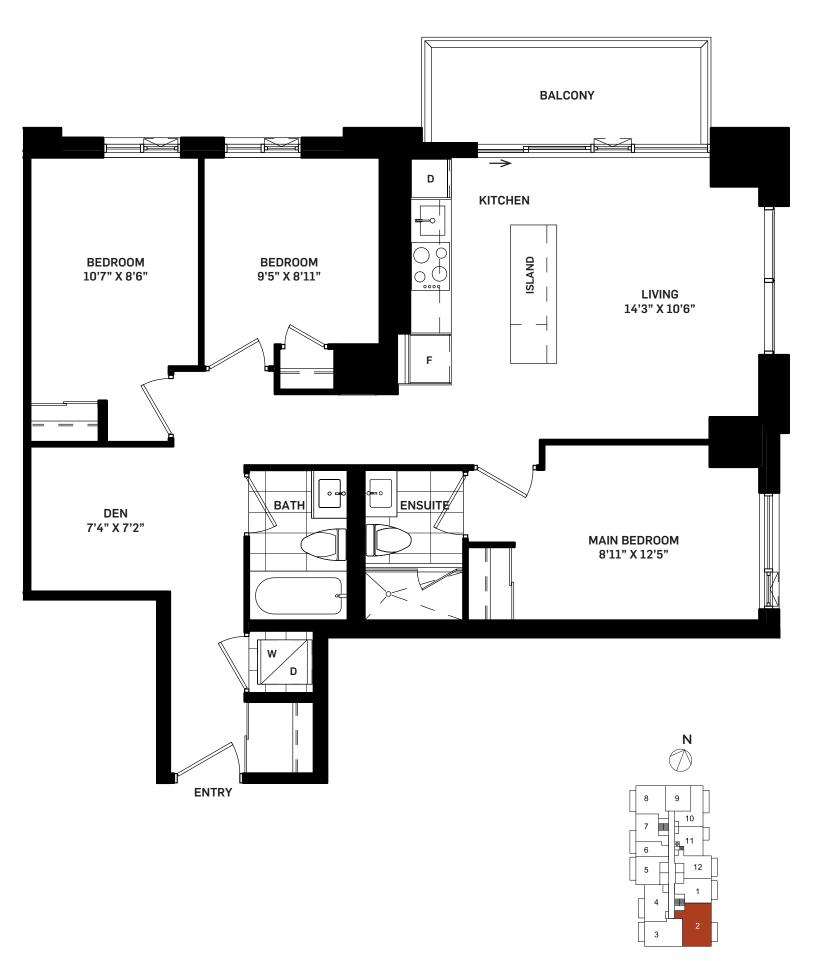
3+A

ARTWORKS TOWER

3 BEDROOM + DEN

Suite Area Outdoor Area Total Area

991 sq.ft. 78 sq.ft. 1069 sq.ft.



LEVEL 9-32

All areas and stated room dimensions are approximate. Floor area measured in accordance with Tarion bulletin #22. Actual living areas will vary from stated floor areas. Size and location of windows may vary. The purchaser acknowledges that the actual unit purchased may be a reversed layout to the plan shown. Illustration is artist's concept. E. & O. E.

Outdoor area will vary depending on suite location within the building. Please speak with a Sales Representative for details.

Daniels Iove where you live[™]



Crescendo

3+A-4

ARTWORKS TOWER

BEDROOM + DEN

Suite Area991 sq.ft.Outdoor Area460 sq.ft.Total Area1451 sq.ft.



LEVEL 4

All areas and stated room dimensions are approximate. Floor area measured in accordance with Tarion bulletin #22. Actual living areas will vary from stated floor areas. Size and location of windows may vary. The purchaser acknowledges that the actual unit purchased may be a reversed layout to the plan shown. Illustration is artist's concept. E. & O. E.

Outdoor area will vary depending on suite location within the building. Please speak with a Sales Representative for details.

Daniels Iove where you live[™]




Panorama

3+B

ARTWORKS TOWER

3 BEDROOM + DEN

Suite Area1082 sq.ft.Outdoor Area992 sq.ft.Total Area2074 sq.ft.



All areas and stated room dimensions are approximate. Floor area measured in accordance with Tarion bulletin #22. Actual living areas will vary from stated floor areas. Size and location of windows may vary. The purchaser acknowledges that the actual unit purchased may be a reversed layout to the plan shown. Illustration is artist's concept. E. & O. E.

Outdoor area will vary depending on suite location within the building. Please speak with a Sales Representative for details.

