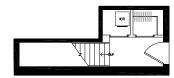
1 BEDROOM

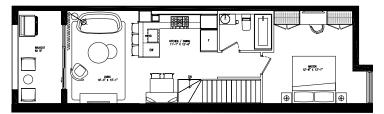
INTERIOR SQ FT EXTERIOR SQ FT TOTAL SQ FT

813 82





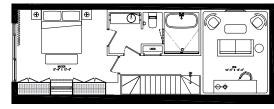






102 1 BEDROOM + DEN

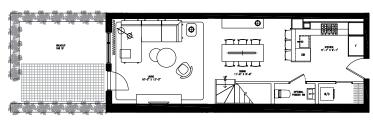
INTERIOR SQ FT EXTERIOR SQ FT TOTAL SQ FT 1,190 168 **1.358**



BEDROOM LEVEL



SITE MAP 2ND FLOOR



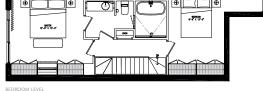


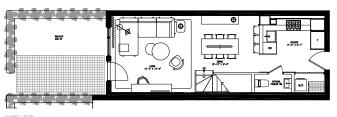
103 2 BEDROOM

INTERIOR SQ FT EXTERIOR SQ FT TOTAL SQ FT

1,116 206 1.322



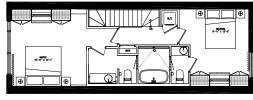






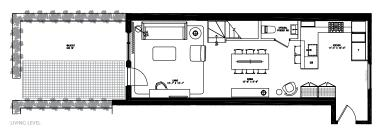
104 2 BEDROOM

INTERIOR SQ FT EXTERIOR SQ FT TOTAL SQ FT 1,296 244 **1,540**



BEDROOM LEVEL





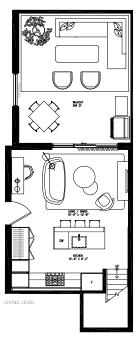
CUR

105 2 BEDROOM

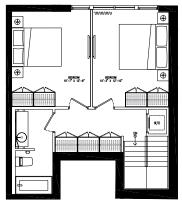
INTERIOR SQ FT EXTERIOR SQ FT TOTAL SQ FT 942 269 **1,211**











REDROOM LEVE


106 2 BEDROOM

INTERIOR SQ FT EXTERIOR SQ FT 1,078 255 TOTAL SQ FT 1.333





SITE MAP 2ND FLOOR





BEDROOM LEVEL



www

•

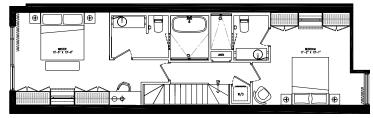
8EDROOM 10'-3" X 13'-1"

⊕

BEDROOM 10'-3" X 12'-10"

301 2 BEDROOM

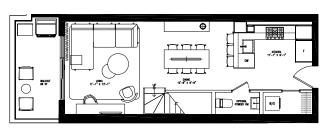
INTERIOR SQ FT 1,309 EXTERIOR SQ FT 88 TOTAL SQ FT 1,397



BEDROOM LEVEL



SITE MAP 3" FLOOR

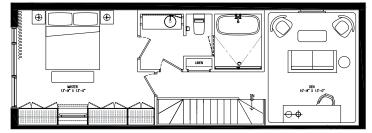




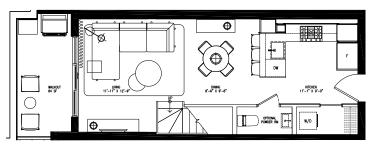
302 1 BEDROOM + DEN

INTERIOR SQ FT EXTERIOR SQ FT TOTAL SQ FT 1,063 84 **1,147**





BEDROOM LEVEL

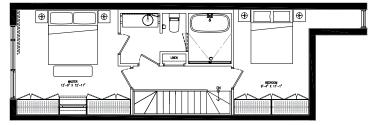




2 BEDROOM

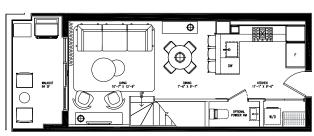
INTERIOR SQ FT EXTERIOR SQ FT 1,016 84 TOTAL SQ FT

1,100



BEDROOM LEVEL







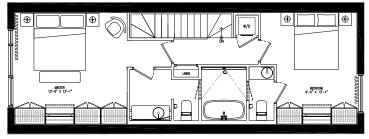
304 2 BEDROOM

INTERIOR SQ FT EXTERIOR SQ FT TOTAL SQ FT 1,

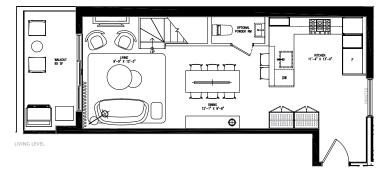
1,191 85 **1,276**



SITE MAP 3⁸⁰ FLOOR



BEDROOM LEVEL







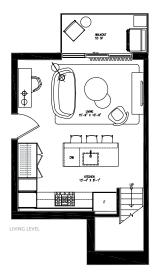
305

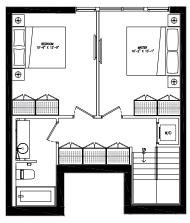
INTERIOR SQ FT 941 EXTERIOR SQ FT 53 TOTAL SQ FT 994





SITE MAP 3⁸⁰ FLOOR





BEDROOM LEVEL

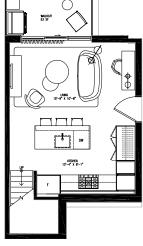


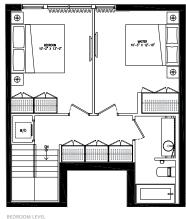
306 2 BEDROOM

INTERIOR SQ FT EXTERIOR SQ FT TOTAL SQ FT

53 992





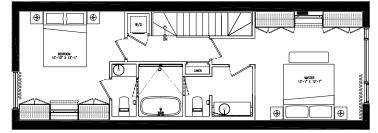




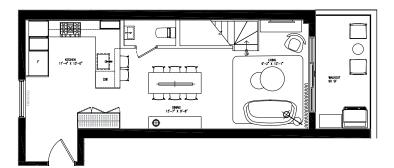
307 2 BEDROOM

INTERIOR SQ FT EXTERIOR SQ FT TOTAL SQ FT 1,225 90 **1,315**





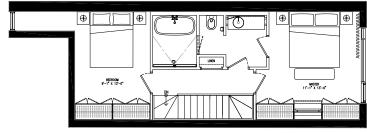
BEDROOM LEVEL





308 2 BEDROOM

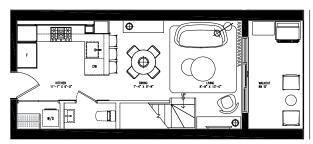
INTERIOR SQ FT EXTERIOR SQ FT TOTAL SQ FT 957 88 **1,045**



BEDROOM LEVEL



SITE MAP 3⁸⁰ FLOOR





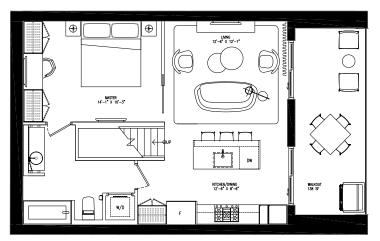


309

INTERIOR SQ FT EXTERIOR SQ FT TOTAL SQ FT 717 138 **855**



SITE MAP 2ND FLOOR





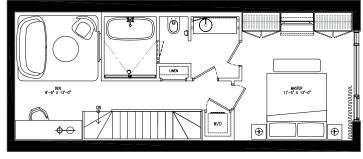
LIVING & BEDROOM LEVEL

1 BEDROOM + DEN

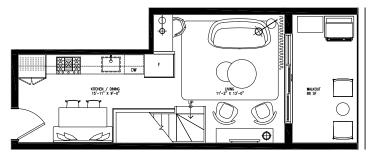
INTERIOR SQ FT EXTERIOR SQ FT TOTAL SQ FT

868 88 956





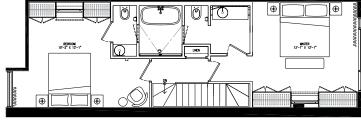
BEDROOM LEVEL





311 2 BEDROOM

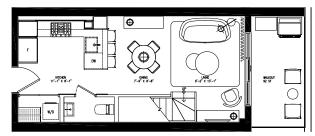
INTERIOR SQ FT EXTERIOR SQ FT TOTAL SQ FT 1,105 92 **1,197**



BEDROOM LEVEL



SITE MAP 3⁸⁰ FLOOR

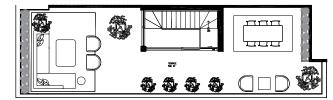




2 BEDROOM WITH ROOFTOP TERRACE

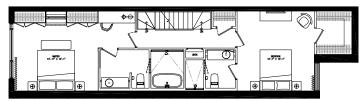
INTERIOR SQ FT EXTERIOR SO FT TOTAL SQ FT

1.499 677 2,176

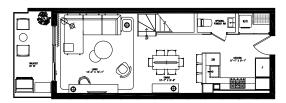


ROOFTOP TERRACE





BEDROOM LEVEL





502

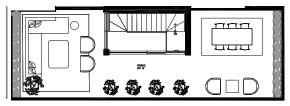
1 BEDROOM + DEN WITH ROOFTOP TERRACE

INTERIOR SQ FT
EXTERIOR SQ FT
TOTAL SQ FT

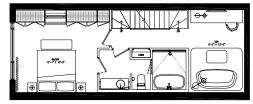




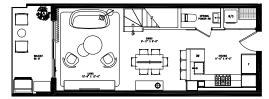
SITE MAP 5TH FLOOR



ROOFTOP TERRAC



BEDROOM LEVEL

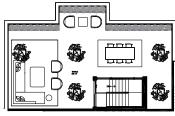




503
3 BEDROOM + DEN
WITH ROOFTOP

TERRACE
INTERIOR SQ FT
EXTERIOR SQ FT
TOTAL SQ FT

1,554 1060 **2,614**







BEDROOM LEVE



SITE MAP 5TH FLOOR



LIVING LEVEL



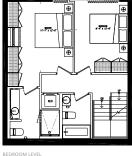
2 BEDROOM WITH ROOFTOP TERRACE


INTERIOR SQ FT EXTERIOR SO FT TOTAL SQ FT

1,050 432 1,482











505

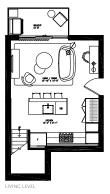
2 BEDROOM WITH ROOFTOP TERRACE

INTERIOR SQ FT EXTERIOR SQ FT TOTAL SQ FT

1,047 317 **1,364**




SITE MAP 5TH FLOOR





BEDROOM LEVEL



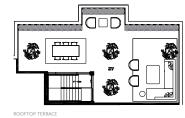
POOFTOR TERRAC



506

3 BEDROOM + DEN WITH ROOFTOP TERRACE

INTERIOR SQ FT 1,540 EXTERIOR SQ FT 1,098 **TOTAL SQ FT 2,638**

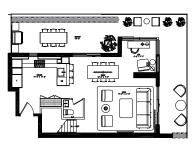




BEDROOM LEVEL



SITE MAP 5TH FLOOR





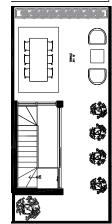
CABIII

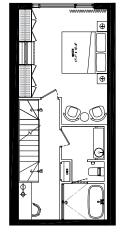


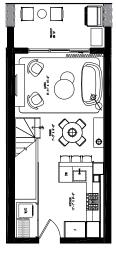
1 BEDROOM + DEN WITH ROOFTOP TERRACE

INTERIOR SQ FT EXTERIOR SQ FT TOTAL SQ FT





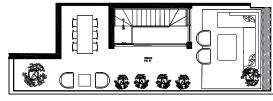




508

2 BEDROOM WITH ROOFTOP TERRACE

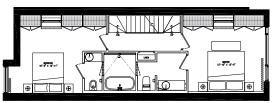
INTERIOR SQ FT EXTERIOR SQ FT TOTAL SQ FT 1,200 541 **1,741**



ROOFTOP TERRAC



3112 11171 3 12001



BEDROOM LEVEL

