

TYPICAL FLOORS 11-41

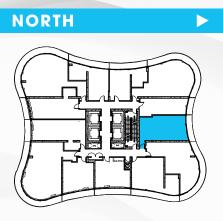


TOWER

MATERIBUTE.CA Materials, specifications and floor plans are subject to change without notice. All floor plans are approximate dimensions. Actual usable floor space more subject to change without notice. All floor plans are approximate dimensions. Actual usable floor space more approximate dimensions. Actual usable floor space more subject to change without notice. All floor plans are approximate dimensions. Actual usable floor space more approximate dimensions. Actual usable floor space more subject to change without notice. All floor plans are approximate dimensions. Actual usable floor space more space more subject to change without notice. All floor plans are approximate dimensions. Actual usable floor space more space more subject to change without notice. All floor plans are approximate dimensions. Actual usable floor space more s





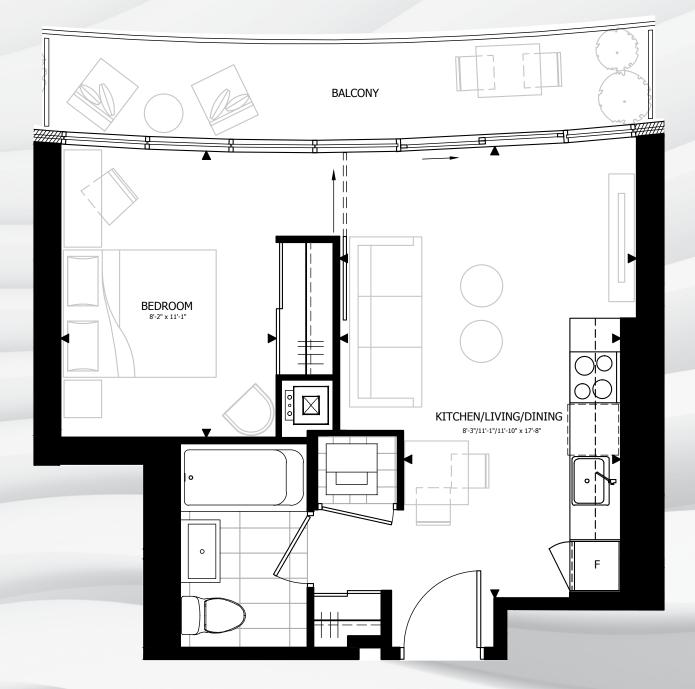


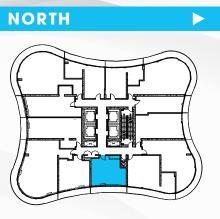
TYPICAL FLOORS 11-42



MYTRIBUTE.CA Materials, specifications and floor plans are subject to change without notice. All floor plans are approximate dimensions. Actual usable floor space ma vary from the stated floor area. E. & O.E. *Balcony / terrace sizes and placement vary depending upon exact location in building.







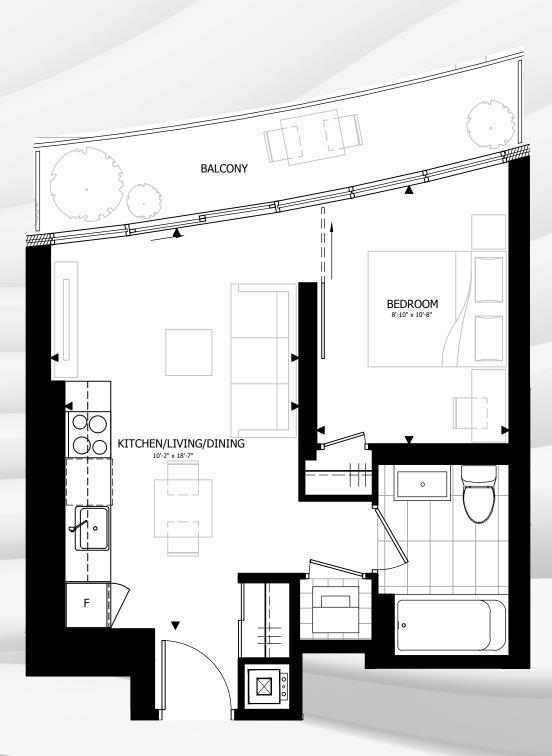
TYPICAL FLOORS 11-41

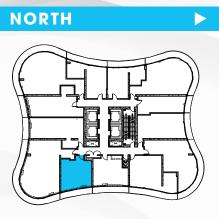


TOWER

MYTRIBUTE.CA Materials. specifications and floor plans are subject to change without notice. All floor plans are approximate dimensions. Actual usable floor space may vary from the stated floor area. E. & O.E. *Balcony / terrace sizes and placement vary depending upon exact location in building.

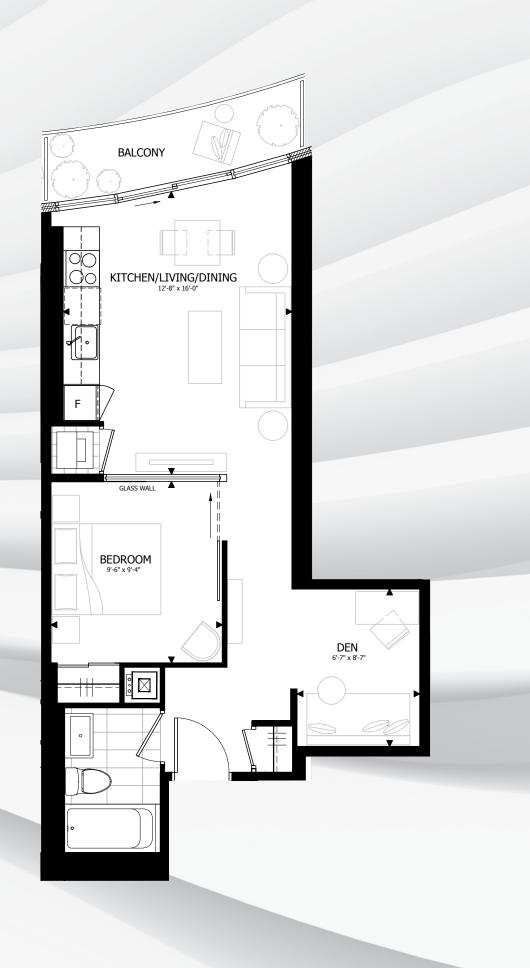


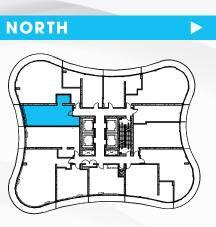










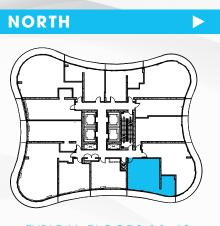








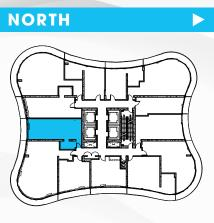




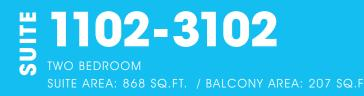




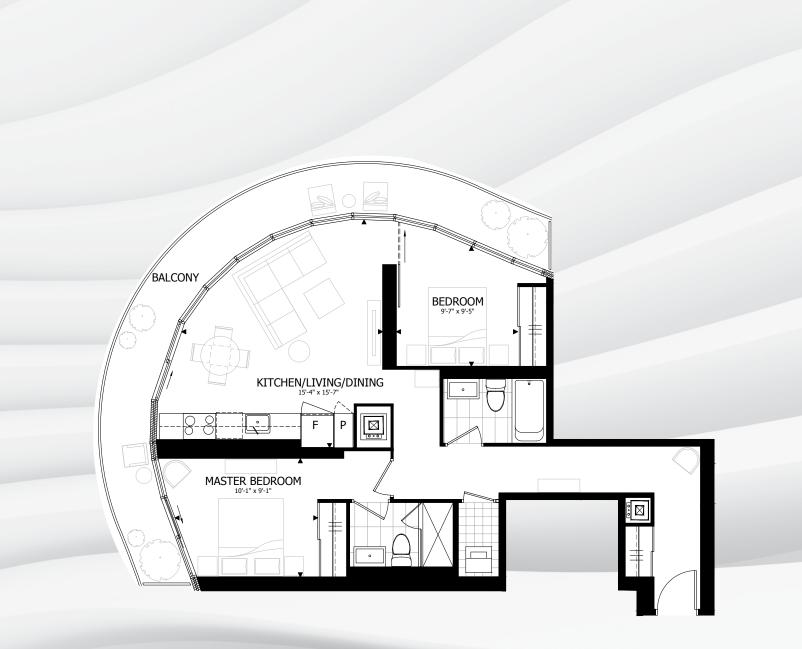


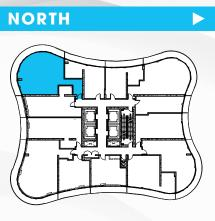










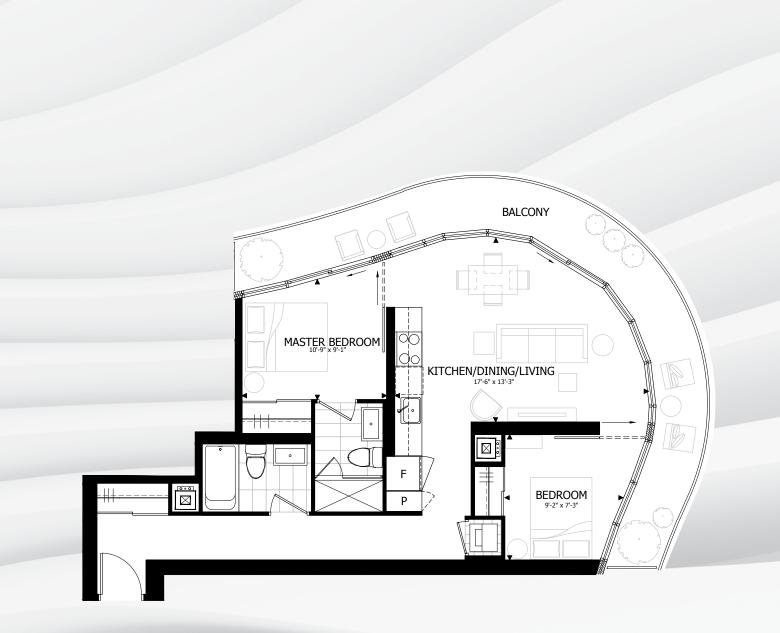


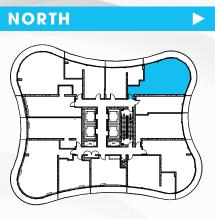
TYPICAL FLOORS 11-32



MYTRIBUTE.CA Materials, specifications and floor plans are subject to change without notice. All floor plans are approximate dimensions. Actual usable floor space more subject to change without notice. All floor plans are approximate dimensions. Actual usable floor space more space more subject to change without notice. All floor plans are approximate dimensions. Actual usable floor space more subject to change without notice. All floor plans are approximate dimensions. Actual usable floor space more space more







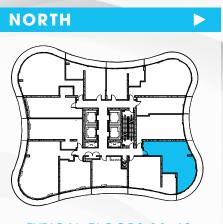
TYPICAL FLOORS 11-42

Tribute 35

MYTRIBUTE.CA Materials, specifications and floor plans are subject to change without notice. All floor plans are approximate dimensions. Actual usable floor space ma vary from the stated floor area. E. & O.E. *Balcony / terrace sizes and placement vary depending upon exact location in building.







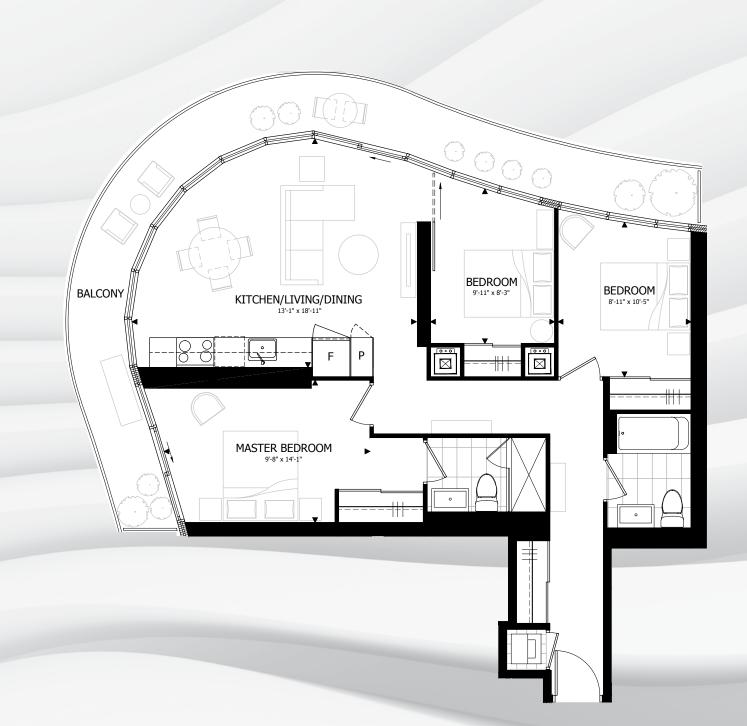
TYPICAL FLOORS 11-42

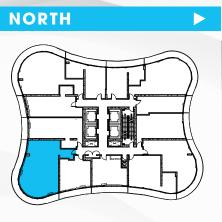


MYTRIBUTE.CA Materials, specifications and floor plans are subject to change without notice. All floor plans are approximate dimensions. Actual usable floor space mc vary from the stated floor area. E. & O.E. *Balcony / terrace sizes and placement vary depending upon exact location in building.







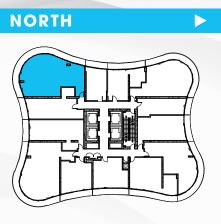










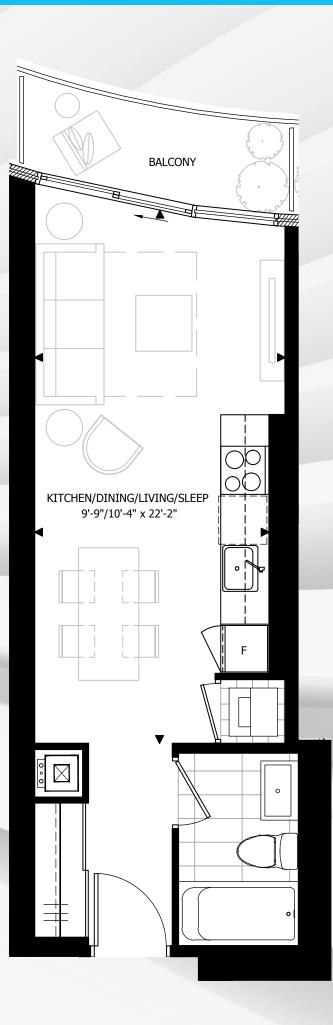


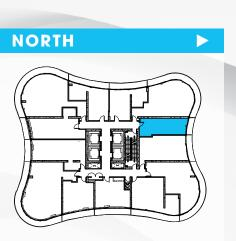
TYPICAL FLOORS 32-42



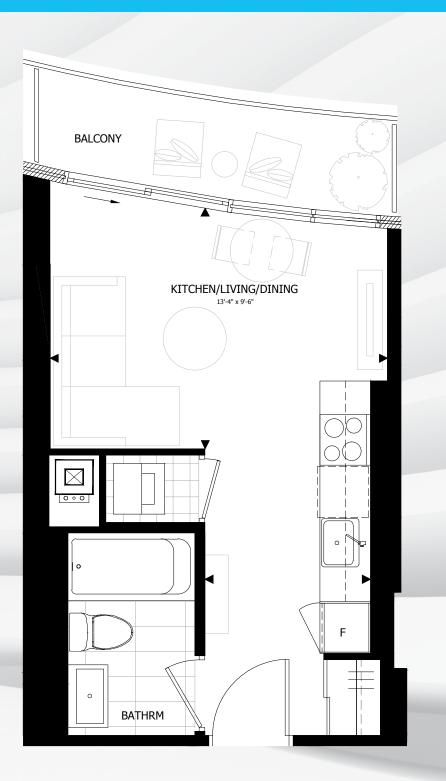
MYTRIBUTE.CA Materials, specifications and floor plans are subject to change without notice. All floor plans are approximate dimensions. Actual usable floor space marking wary from the stated floor area. E. & O.E. *Balcony / terrace sizes and placement vary depending upon exact location in building.



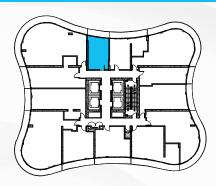








NORTH



TYPICAL FLOORS 32-40









Tribute 35

MYTRIBUTE.CA Materials, specifications and floor plans are subject to change without notice. All floor plans are approximate dimensions. Actual usable floor space m vary from the stated floor area. E. & O.E. *Balcony / terrace sizes and placement vary depending upon exact location in building.

ITE	302-702
SL	THREE BEDROOM SUITE AREA: 1070 SQ.FT. / TERRACE AREA: 178 SQ.FT. / BALCONY AREA: 178 SQ.FT.









MYTRIBUTE.CA Materials. specifications and floor plans are subject to change without notice. All floor plans are approximate dimensions. Actual usable floor space may vary from the stated floor area. E. & O.E. *Balcony / terrace sizes and placement vary depending upon exact location in building.



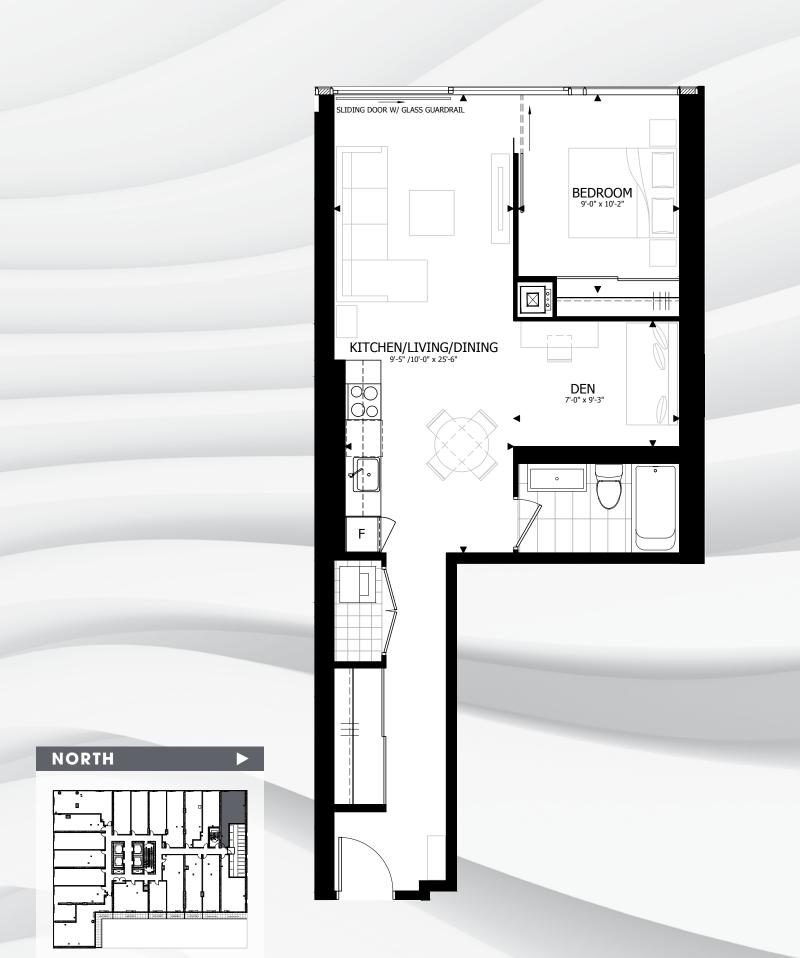






MYTRIBUTE.CA Materials, specifications and floor plans are subject to change without notice. All floor plans are approximate dimensions, Actual usable floor space moving from the stated floor area. E. & O.E. *Balcony / terrace sizes and placement vary depending upon exact location in building.



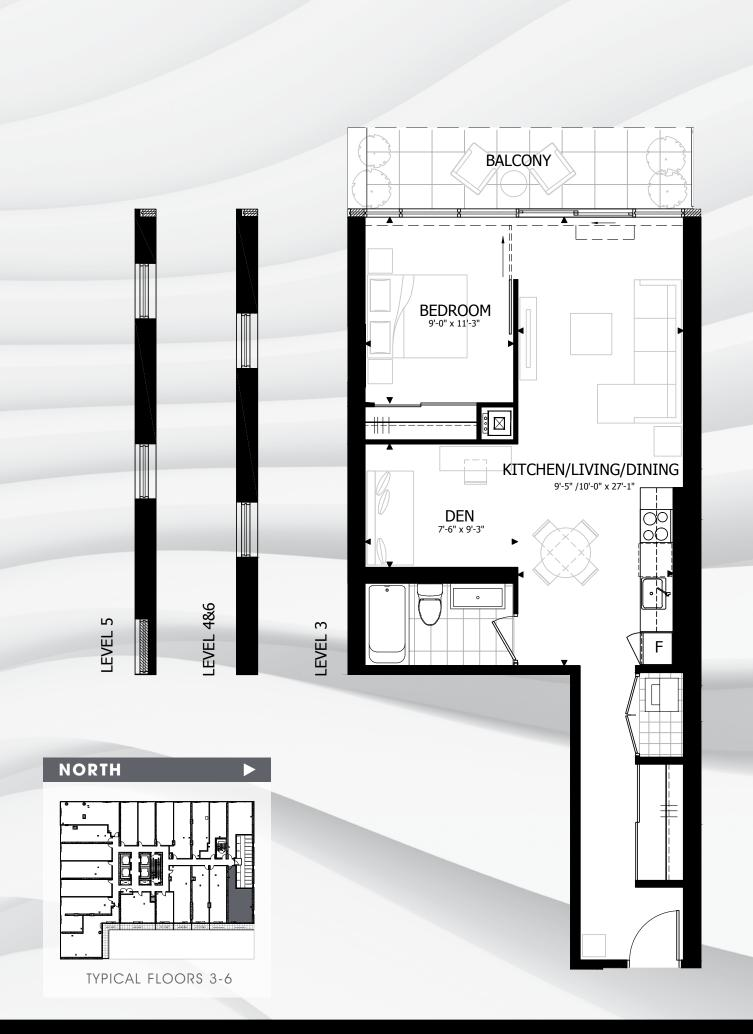




MYTRIBUTE.CA Materials, specifications and floor plans are subject to change without notice. All floor plans are approximate dimensions. Actual usable floor space may vary from the stated floor area. E. & O.E. *Balcony / terrace sizes and placement vary depending upon exact location in building.

PODIUM

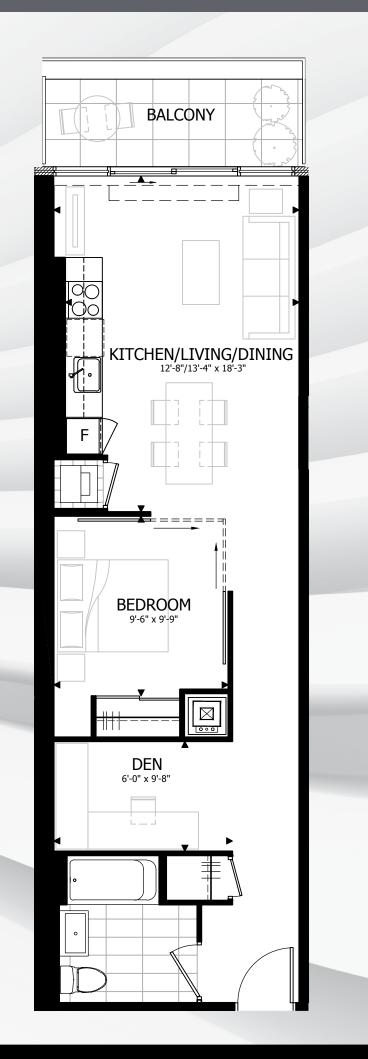






MYTRIBUTE.CA Materials, specifications and floor plans are subject to change without notice. All floor plans are approximate dimensions. Actual usable floor space more vary from the stated floor area. E. & O.E. *Balcony / terrace sizes and placement vary depending upon exact location in building.







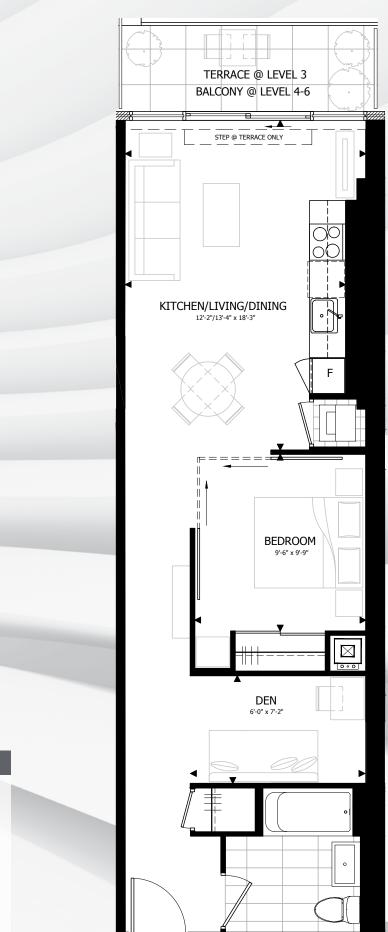


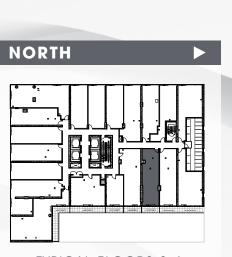
MYTRIBUTE.CA Materials, specifications and floor plans are subject to change without notice. All floor plans are approximate dimensions, Actual usable floor space moving from the stated floor area. E. & O.E. *Balcony / terrace sizes and placement vary depending upon exact location in building.



SUITE AREA: 647 SQ.FT. / TERRACE AREA: 69 SQ.FT. / BALCONY AREA: 69 SQ.FT.

PODIUM



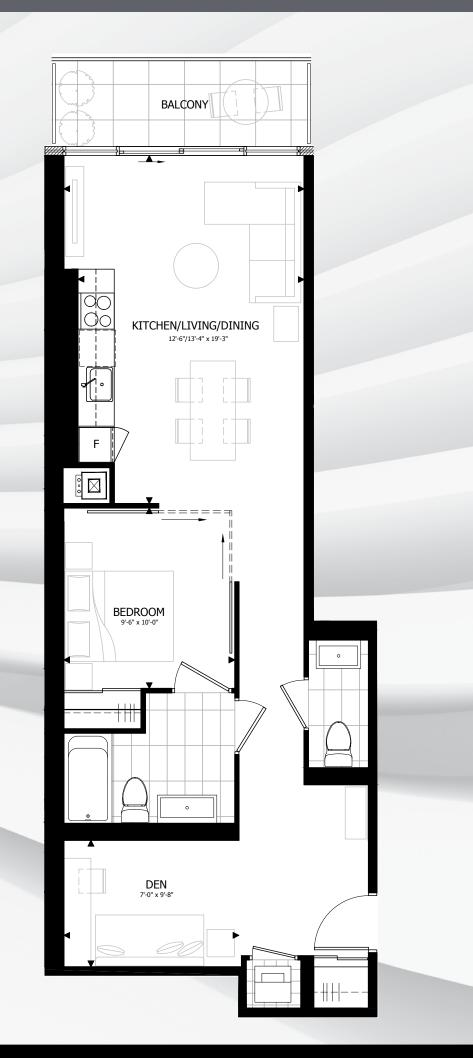


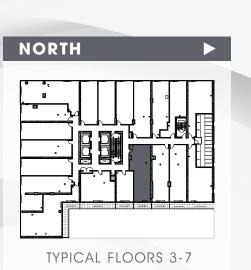
TYPICAL FLOORS 3-6



MYTRIBUTE.CA Materials, specifications and floor plans are subject to change without notice. All floor plans are approximate dimensions, Actual usable floor space may vary from the stated floor area. E. & O.E. *Balcony / terrace sizes and placement vary depending upon exact location in building.

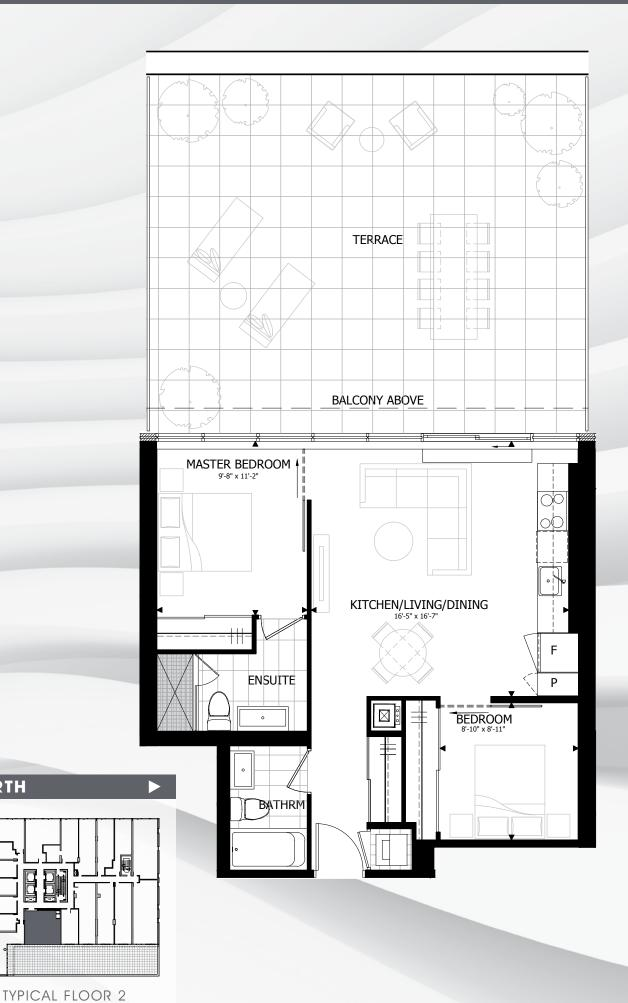






Tribute 35

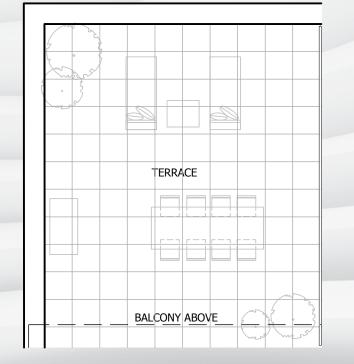
MYTRIBUTE.CA Materials. specifications and floor plans are subject to change without notice. All floor plans are approximate dimensions. Actual usable floor space may vary from the stated floor area. E. & O.E. *Balcony / ferrace sizes and placement vary depending upon exact location in building.

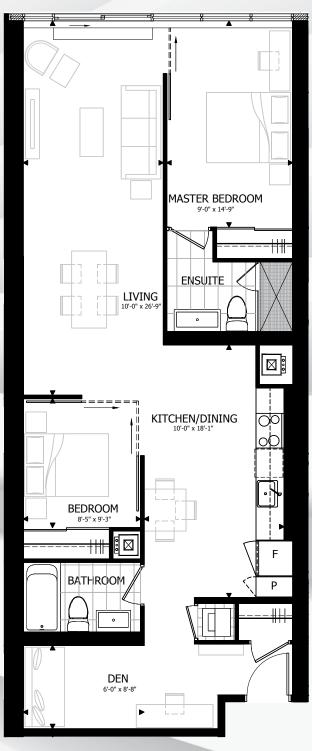


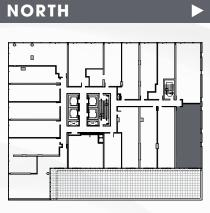
Tribute 35

NORTH







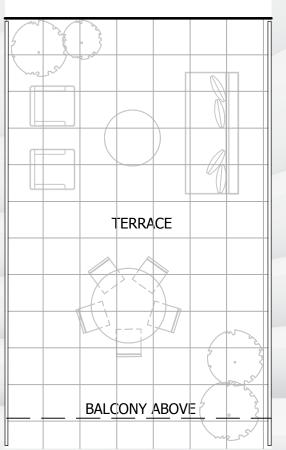


TYPICAL FLOOR 2

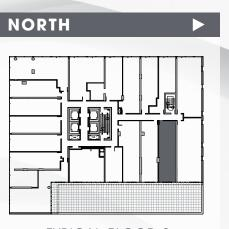


MYTRIBUTE.CA Materials, specifications and floor plans are subject to change without notice. All floor plans are approximate dimensions. Actual usable floor space mc vary from the stated floor area. E. & O.E. *Balcony / terrace sizes and placement vary depending upon exact location in building.







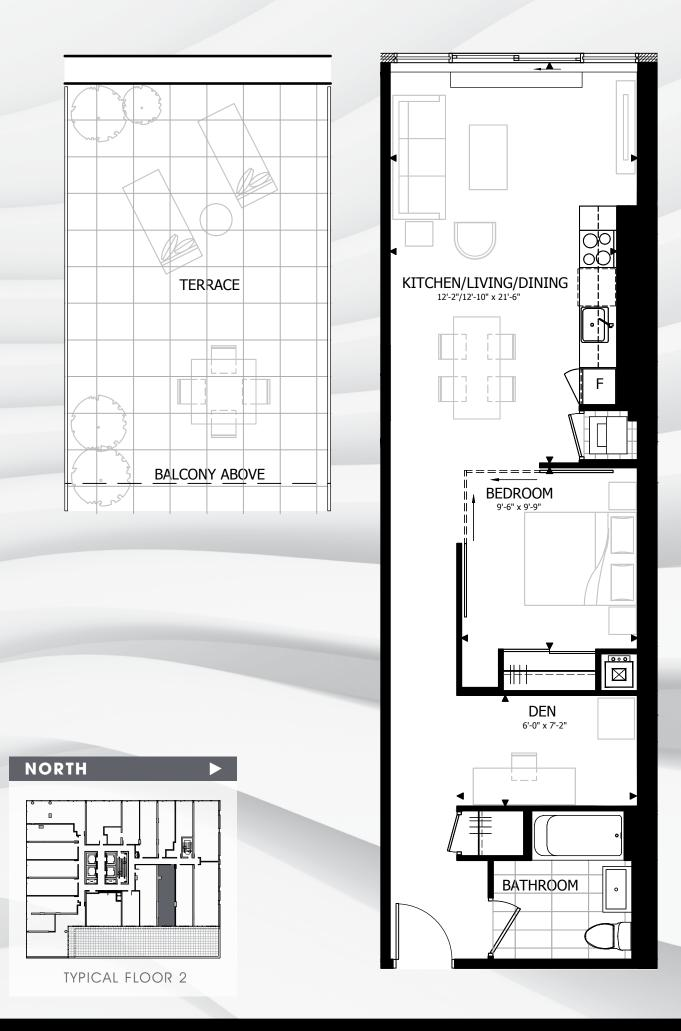




TYPICAL FLOOR 2

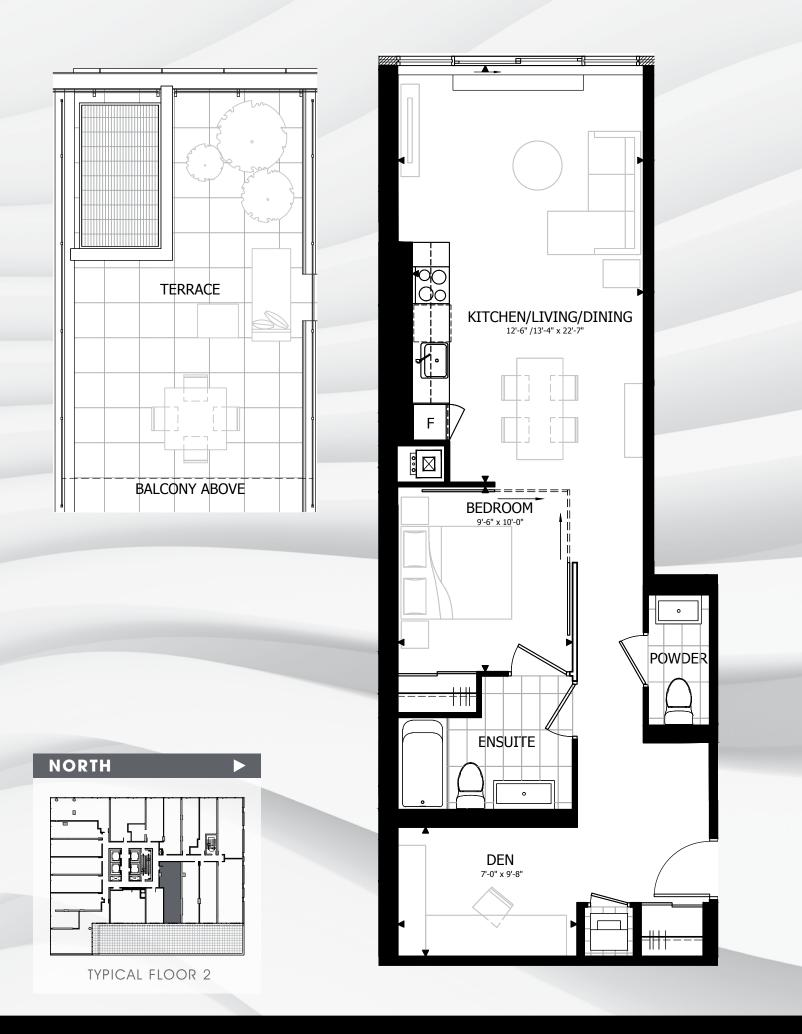
MATERIBUTE.CA Materials, specifications and floor plans are subject to change without notice. All floor plans are approx vary from the stated floor area. E. & O.E. *Balcony / terrace sizes and placement vary depending up mate dimensions. Actual usable floor spin n exact location in building.





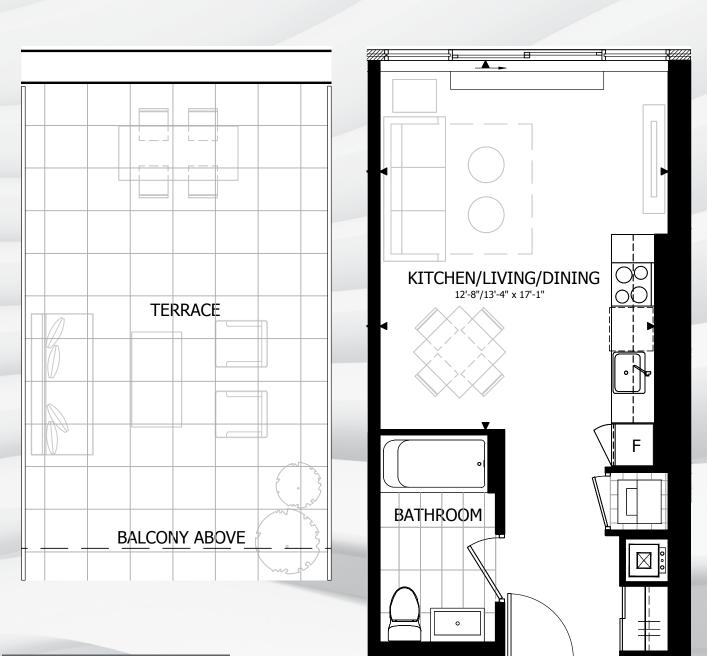




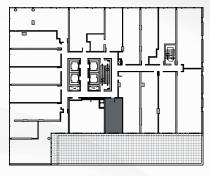




MATERIBUTE.CA Materials, specifications and floor plans are subject to change without notice. All floor plans are approximate dimensions. Actual usable floor space m vary from the stated floor area. E. & O.E. *Balcony / terrace sizes and placement vary depending upon exact location in building.







TYPICAL FLOOR 2



PODIUM

MYTRIBUTE.CA Materials. specifications and floor plans are subject to change without notice. All floor plans are approximate dimensions. Actual usable floor space may vary from the stated floor area. E. & O.E. *Balcony / terrace sizes and placement vary depending upon exact location in building.